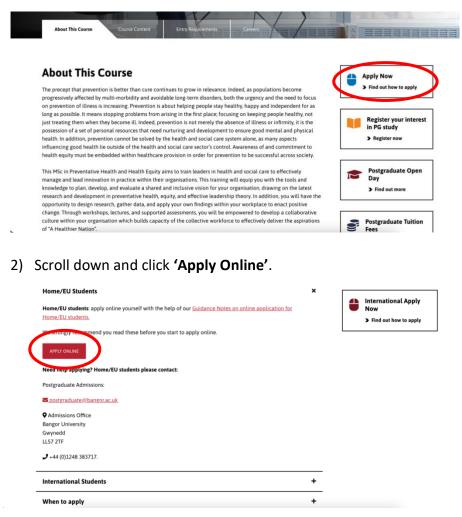
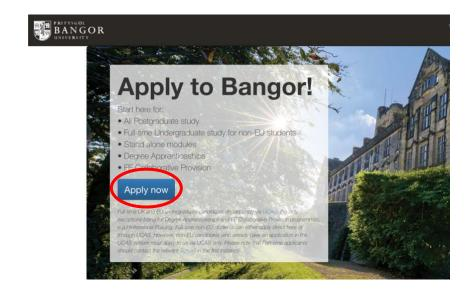
Application Instructions

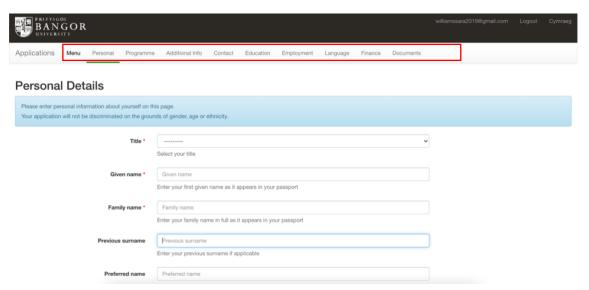
1) Click on the 'Apply Now' link on the webpage.



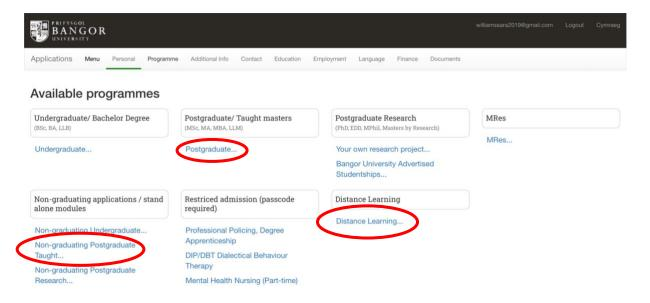
3) Once the application portal is open, click 'apply now' log in / register.



4) At the top of the application portal, you will see links to several pages that require populating, starting with your personal details. Fill these fields in and continue through the pages.



5) Once the personal information section is completed, move along to the Programme tab.



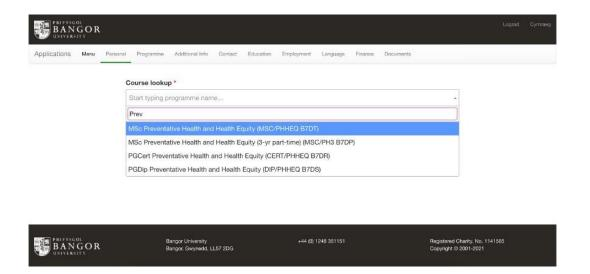
If you are applying for the MSc / PGDip / PGCert, go to 'Postgraduate / Taught Masters' and click on 'Postgraduate'.

If you are applying for the Flexible Delivery Modules, go to 'non-graduating applications / stand-alone modules' and click on 'Non-graduating Postgraduate taught'.

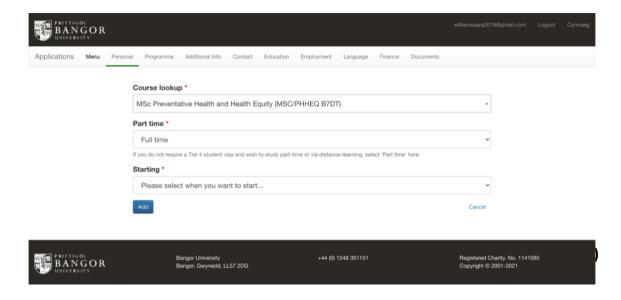
If you are applying for Distance Learning, go to 'Distance Learning' and select the desired Preventative Health course.

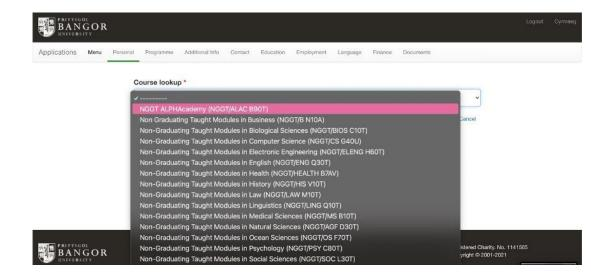
6) FOR MSc / PG Dip / PG Cert

Begin to type 'Preventative' into the 'Course Lookup' field and choose the course you wish to apply for in the drop down.



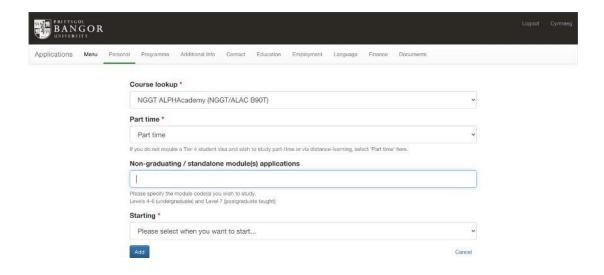
Once you've chosen your course, continue to fill out the rest of the fields.





Once you've chosen the correct drop-down item, continue with choosing Full or Part time. Once you reach the 'Non-graduating / Standalone module(s) applications' field, you will need to manually write the titles / codes for the modules you wish to take (you will find this information by following this link)

https://www.bangor.ac.uk/courses/postgraduate-modules/B7DN/202122



8) Once you have completed the 'Programme' section, continue along the tabs at the top of the screen, filling each section with your information / documents.

IF YOU REQUIRE ANY ADDITIONAL ASSISTANCE WITH YOUR APPLICATION / THE APPLICATION PROCESS, PLEASE CONTACT US ON ALPHACADEMY@BANGOR.AC.UK